

# **SNS COLLEGE OF ENGINEERING**

Kurumbapalayam(Po), Coimbatore – 641 107 Accredited by NAAC-UGC with 'A' Grade Approved by AICTE, Recognized by UGC & Affiliated to Anna University, Chennai

## **Department of Information Technology**


**19IT601– Data Science and Analytics** 

**III Year / VI Semester** 

**Unit 2 – DESCRIPTIVE ANALYTICS USING STATISTICS** 

Topic 9: PCA,LDA



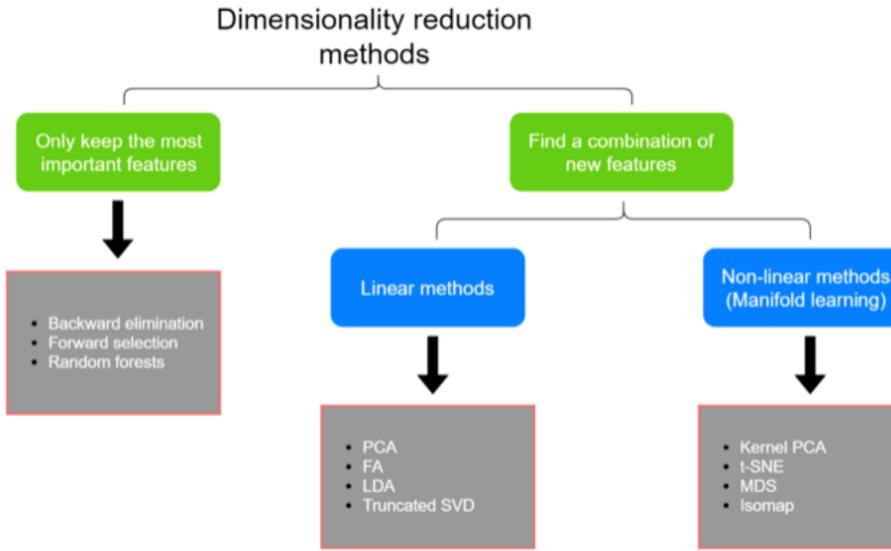




### **Methods of Dimensionality Reduction**

The various methods used for dimensionality reduction include:

- Principal Component Analysis (PCA)
- Linear Discriminant Analysis (LDA)



19IT601 / PCA, LDA / Ashok Kumar / IT /SNSCE



2/10



### **Principal Component Analysis (PCA)**

- This method was introduced by Karl Pearson.
- PCA is a linear dimensionality reduction technique (algorithm) that transforms a set of correlated variables (p) into a smaller k (k<p) number of uncorrelated variables called principal components while retaining as much of the variation in the original dataset as possible.
- In the context of Machine Learning (ML), PCA is an unsupervised machine learning algorithm that is used for dimensionality reduction.
- It works on a condition that while the data in a higher dimensional space is mapped to data in a • lower dimension space, the variance of the data in the lower dimensional space should be maximum.





### **Principal Component Analysis (PCA)**

PCA implementation is quite straightforward. We can define the whole process into just four steps:

- **1.** Standardization: The data has to be transformed to a common scale by taking the difference between the original dataset with the mean of the whole dataset. This will make the distribution 0 centered.
- **2. Finding covariance**: Covariance will help us to understand the relationship between the mean and original data.
- 3. Determining the principal components: Principal components can be determined by calculating the **eigenvectors and eigenvalues**.
- **4. Final output**: It is the dot product of the standardized matrix and the eigenvector.





### **Goals of PCA**

1.Extract the most important information from the data table. 2.Compress the size of the data set by keeping only this important information 3. Simplify the description of data set 4. Analyze the structure of the observations and variables.

In order to achieve these goals, PCA computes new variables called principal components, which are obtained as linear combinations of the original variables.

Applications of PCA

- Image compression
- **Facial Recognition**
- Data Visualisation

These applications are most commonly used in Healthcare and Financial Industries.







## LDA

### **Linear Discriminant Analysis**

Linear Discriminant Analysis is a dimensionality reduction technique that is commonly used for supervised classification problems. It is used for modelling differences in groups i.e. separating two or more classes.

It is used to project the features in higher dimension space into a lower dimension space.

In 1936, Ronald A.Fisher formulated Linear Discriminant first time and showed some practical uses as a classifier, it was described for a 2-class problem, and later generalized as 'Multi-class Linear Discriminant Analysis' or 'Multiple Discriminant Analysis' by C.R.Rao in the year 1948.

It projects the dataset into moderate dimensional-space with a genuine class of separable features that minimize overfitting and computational costs.

Two criteria are used by LDA to create a new axis:

- Maximize the distance between means of the two classes.
- Minimize the variation within each class.



## LDA

### **Linear Discriminant Analysis**

Linear Discriminant Analysis is a dimensionality reduction technique that is commonly used for supervised classification problems. It is used for modelling differences in groups i.e. separating two or more classes.

It is used to project the features in higher dimension space into a lower dimension space.

In 1936, Ronald A.Fisher formulated Linear Discriminant first time and showed some practical uses as a classifier, it was described for a 2-class problem, and later generalized as 'Multi-class Linear Discriminant Analysis' or 'Multiple Discriminant Analysis' by C.R.Rao in the year 1948.

It projects the dataset into moderate dimensional-space with a genuine class of separable features that minimize overfitting and computational costs.

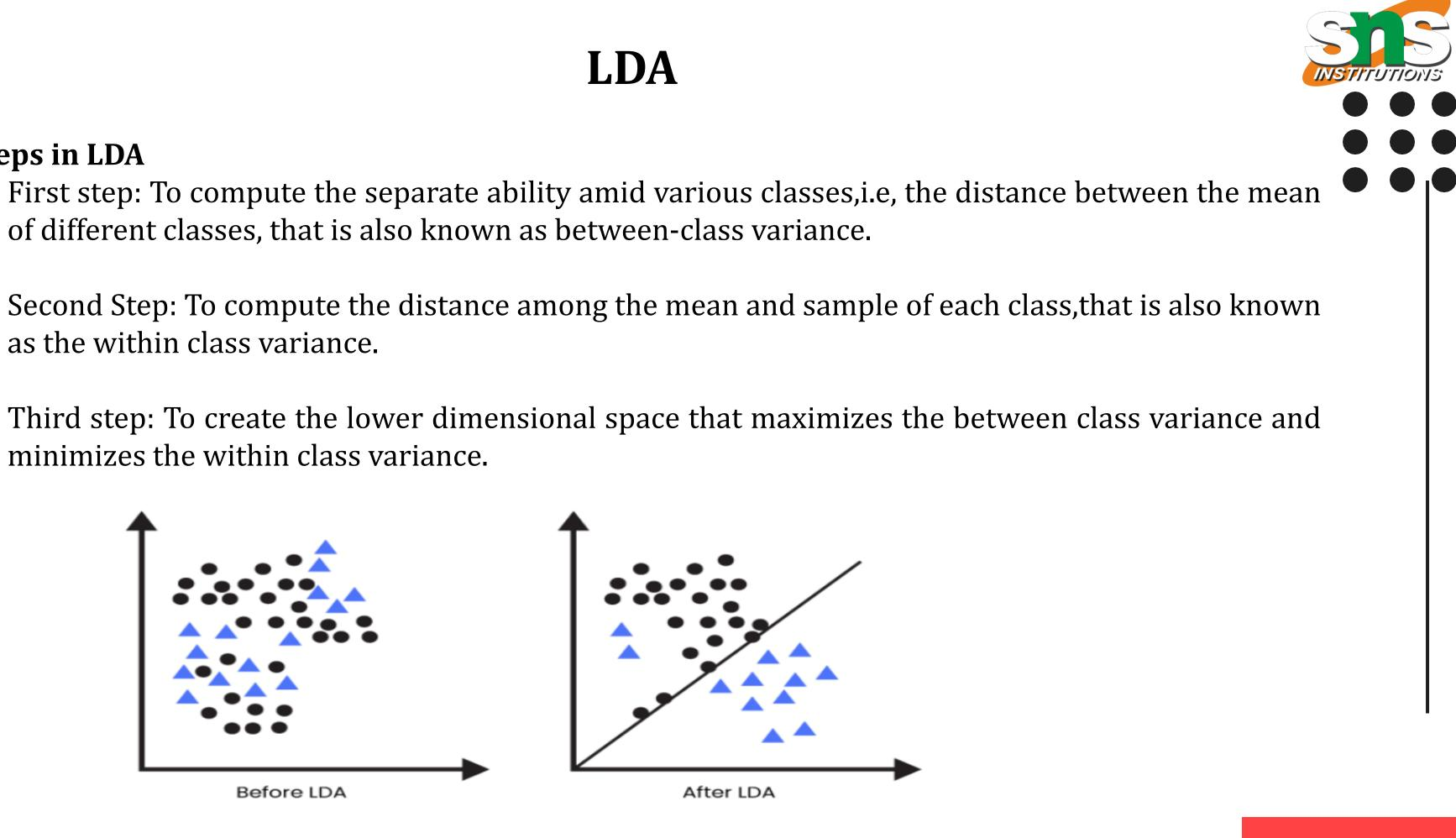
Two criteria are used by LDA to create a new axis:

- Maximize the distance between means of the two classes.
- Minimize the variation within each class.



### **Steps in LDA**

- of different classes, that is also known as between-class variance.
- as the within class variance.
- minimizes the within class variance.





## LDA

### Applications

LDA is used in Marketing, Finance, and other areas to perform a number of classification tasks such as customer profiling and fraud detection.

LDA can be used as a classification task for speech recognition, microarray data classification, face recognition, image retrieval, bioinformatics, biometrics, chemistry, etc. below are other applications of LDA.

In medical: LDA is used here to classify the state of patients' diseases as mild, moderate or severe based on the various parameters and the medical treatment the patient is going through in order to decrease the movement of treatment.





### **THANK YOU**

19IT601 / PCA, LDA/ Ashok Kumar / IT /SNSCE





TIONS