

SNS COLLEGE OF TECHNOLOGY



Coimbatore - 35

23BAT615 - Artificial Intelligence for Managers

Unit III – Unboxing AI & Its Applications



Presented by

Ms.S.D.Shamini

Design Thinker

Redesigning Common Mind & Business Towards Excellence







Build an Entrepreneurial Mindset through our Design Thinking FrameWork






Guess the Topic!!!

Linear Regression





- Reason to study Reinforcement Learning
- > Reinforcement Learning
- > Reinforcement Learning in ML
- Model-based and Model-freeReinforcement Learning
- Example for Reinforcement Learning






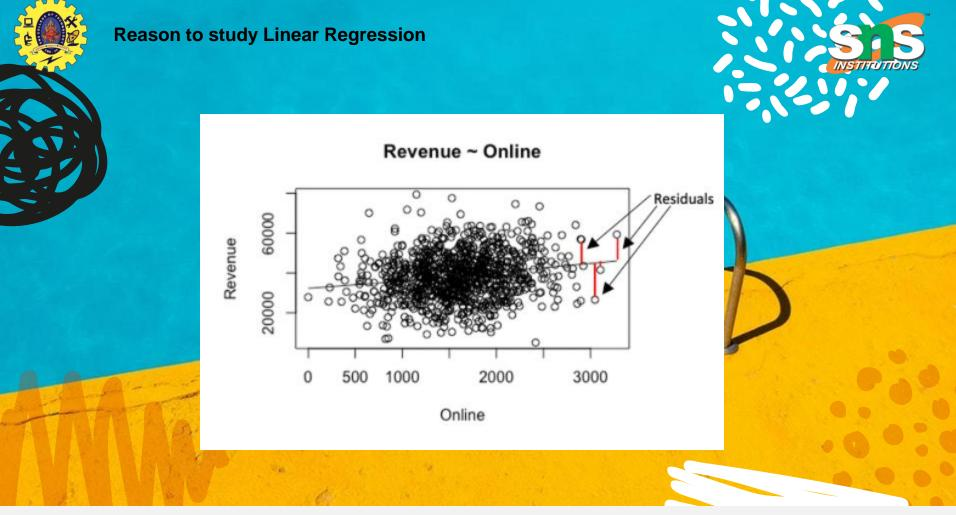


STS INSTITUTIONS

- Reason to study Linear Regression
- > Linear Regression
- > Application of Linear Regression
- Simple linear regression in sales forecast
- Linear regression in Tableau
- > Pros and Cons

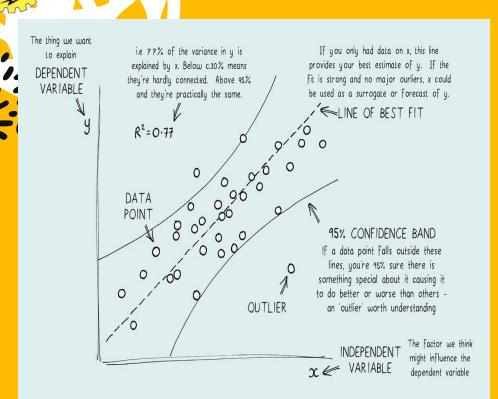


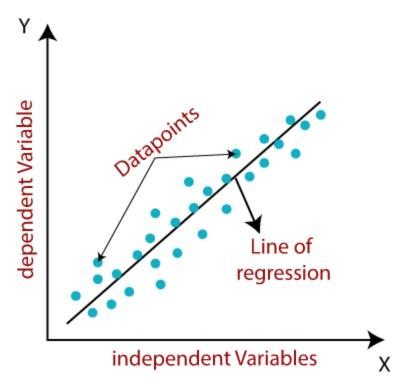




Linear Regression







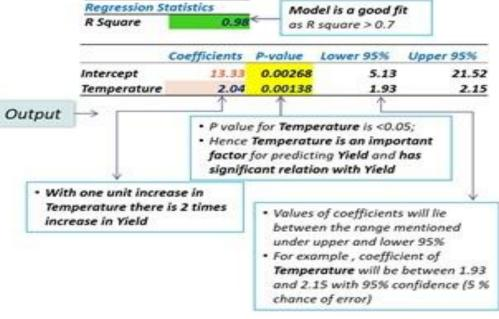


Application of Linear Regression



Te	emperature	Yield	1
	50	112	
	53	118	
	54	128	
	55	121	
	56	125	
	59	136	
	62	144	
	65	142	
	67	149	
133	71	161	
153	72	167	
	74	168	
	75	162	
	76	171	
	79	175	
	80	182	
	82	180	
	85	183	
	87	188	
	90	200	
	93	194	
	94	206	
	95	207	
	97	210	
	100	219	

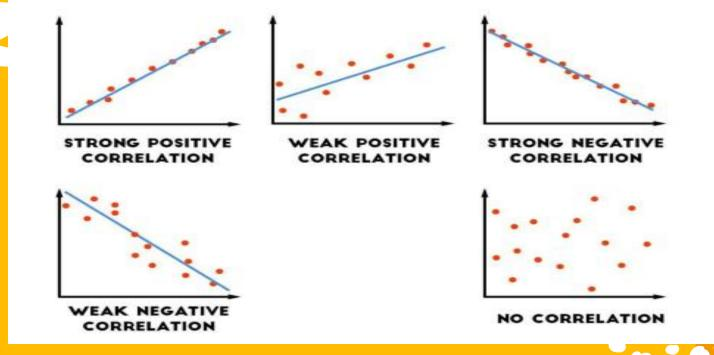
Let's get the simple linear regression output for independent variable X and target variable Y as shown below:



Note: Intercept is not an important statistics for checking the relation between X & Y

Input data

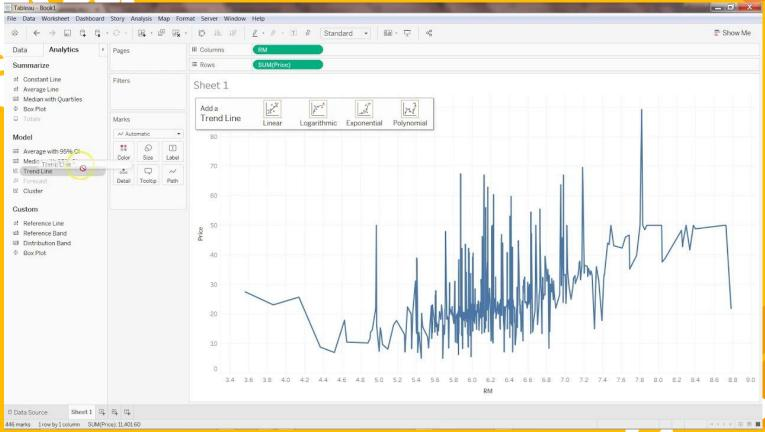






Linear Regression in Tableau







Linear Regression Pros and Cons



PROS

- Simple to implement and easier to interpret the output coefficients
 - Less complex than other algorithms for situations where the linear relationship between dependent and independent variables is known
 - Overfitting problem can be avoided by using dimensionality reduction techniques, regularisation (L1 and L2) techniques, and cross-validation

CONS

- Outliers can have huge effects on the regression and boundarie are linear in this technique
- It is assumed that dependent & independent variables have a straight line relationship. It assumes that attributes are independent of one another
- It also looks at the mean of the dependent & independent variables and so it doesn't fully describe inter-variable relation





Which of the following best describes how linear regression can be used a business context?

- A) Linear regression helps in identifying the cause of a particular busines problem.
- X B) Linear regression is used to forecast future business trends by modeling the relationship between a dependent variable and one or more independent variables.
- X C) Linear regression is primarily used to classify business data into different categories.
- X D) Linear regression helps in calculating the exact profit a company will make in the next quarter.
- Answer: B) Linear regression is used to forecast future business trends by modeling the relationship between a dependent variable and one or more independent variables.



Summary

Reason to study Linear Regression

- >Linear Regression
- > Application of Linear Regression
- >Simple linear regression in sales forecast
- ► Linear regression in Tableau
- > Pros and Cons









https://u-next.com/blogs/business-analytics/popular-applications-of-linear-regression-for-businesses/





REACH US



snsinstitutions



snsinstitutions



snsinstitutions



snsinstitutions



snsinstitutions

Thanks!

